## **Cupcake Toppers**

Cupcake toppers are easy to make, and add a splash of colour to bring together all of your Daffodil Day treats! Simply cut out each topper, fold and stick them around the top of a cocktail stick or wooden toothpick and Voila! Instant classy, stylish cupcakes!





























All in against cancer

## **Instructions**

1: Cut out cupcake toppers



2: Glue toppers

I'm supporting

**NIGHT** 

**NURSES** 



3: Fold topper around the cocktail stick





I'm supporting

**NIGHT NURSES**  I'm supporting FREE **COUNSELLING** 

I'm supporting **FREE COUNSELLING** 

I'm supporting **DAFFODIL CENTRES** 

I'm supporting **DAFFODIL CENTRES** 

I'm supporting **CANCER RESEARCH**  I'm supporting **CANCER RESEARCH** 







